

Assessing power needs to run a workload with quality of service constraint on green datacenters

Louis-Claude Canon¹, Damien Landré¹², Laurent Philippe¹, Jean-Marc Pierson², Paul Renaud-Goud²

¹FEMTO-ST institute, Besançon ²IRIT, Toulouse

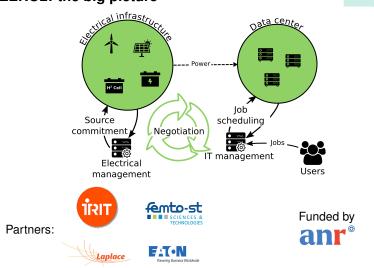






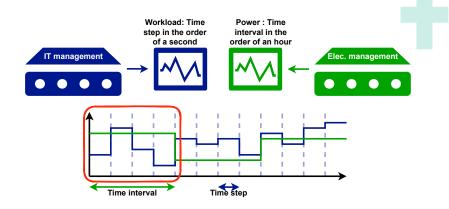


DATAZERO2: the big picture





Power profile: power minimization problem





Assessing power needs to run a workload with quality of service constraint on green datacenters | Louis-Claude Canon, Damien Landré, Laurent Philippe, Jean-Marc Pierson, Paul Renaud-Goud | December 13, 2022

Table of contents

Model

Objectives

Determining the minimum power value

MILP, heuristics and results (heterogeneous case)

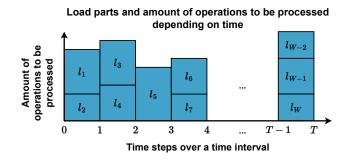
Conclusion & Perspectives



Model - Workload

Assumption: Workload forecast known

- ► *T* time steps *t* ∈ {1, ..., *T*}
- W load parts I_k . $\forall k \in = \{1, ..., W\}$:
 - Release time r_k
 - **b** Deadline d_k
 - Amount of operations to be processed p_k
- Load part: grouping of loads with the same deadline







Model - Machines

- ▶ *M* heterogeneous¹² machines $i \in M = \{1, ..., M\}$
- Idle power static_i
- ► Each type of machine *i* can have different DVFS states³ $j \in S^{(i)}$. $\forall i \in M, \forall j \in S^{(i)}$:
 - g⁽ⁱ⁾_{maxi}: maximum computing power (operations per second)
 - $0 \le g^{(i)} \le g^{(i)}_{max_i}$: computing power (operations per second)
 - power⁽ⁱ⁾: consumed power per operations per second

$$\blacktriangleright P_i = static_i + g^{(i)} \times power_j^{(i)}$$

¹Wang, Li, and Liang, "Dominant resource fairness in cloud computing systems with heterogeneous servers".

³Arjona Aroca et al., "A measurement-based analysis of the energy consumption of data center servers".



²Reiss et al., "Heterogeneity and dynamicity of clouds at scale: Google trace analysis".

Table of contents

Model

Objectives

Determining the minimum power value

MILP, heuristics and results (heterogeneous case)

Conclusion & Perspectives



Objectives

Minimize the power demand on a time interval under quality of service constraint

- Sufficient to process the workload and to respect the quality of service constraint (number of violated deadlines)
- As low as possible in order to save energy
- Constant power value over a time interval (temporality problem)
- Reasonable computation time of the power value
- Decision variables:
 - DVFS state j
 - Computing power g⁽ⁱ⁾
 - Power consumption P_i
 - Ratio of violated deadlines D



Table of contents

Model

Objectives

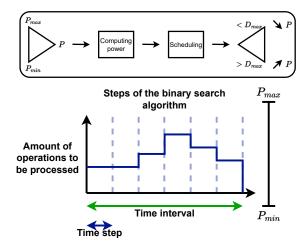
Determining the minimum power value

MILP, heuristics and results (heterogeneous case)

Conclusion & Perspectives

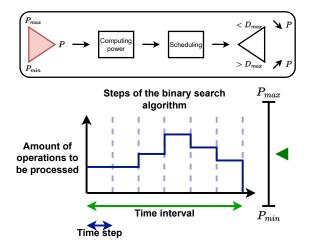




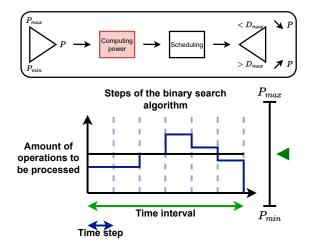




Assessing power needs to run a workload with quality of service constraint on green datacenters | Louis-Claude Canon, Damien Landré, Laurent Philippe, Jean-Marc Pierson, Paul Renaud-Goud | December 13, 2022

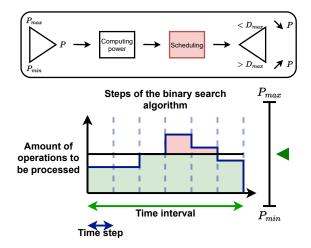






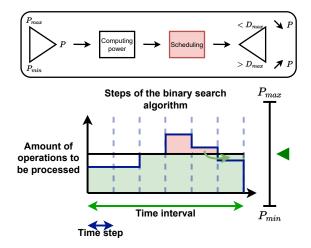


Assessing power needs to run a workload with quality of service constraint on green datacenters | Louis-Claude Canon, Damien Landré, Laurent Philippe, Jean-Marc Pierson, Paul Renaud-Goud | December 13, 2022



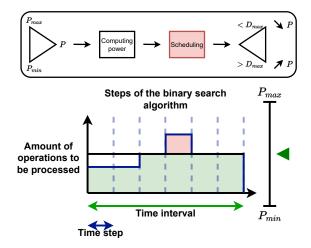


Assessing power needs to run a workload with quality of service constraint on green datacenters | Louis-Claude Canon, Damien Landré, Laurent Philippe, Jean-Marc Pierson, Paul Renaud-Goud | December 13, 2022

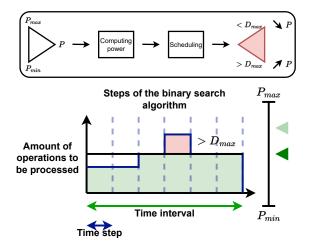




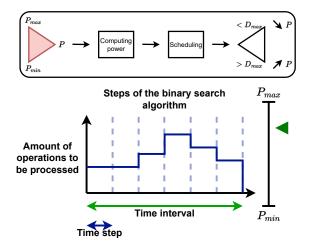
Assessing power needs to run a workload with quality of service constraint on green datacenters | Louis-Claude Canon, Damien Landré, Laurent Philippe, Jean-Marc Pierson, Paul Renaud-Goud | December 13, 2022













Assessing power needs to run a workload with quality of service constraint on green datacenters | Louis-Claude Canon, Damien Landré, Laurent Philippe, Jean-Marc Pierson, Paul Renaud-Goud | December 13, 2022

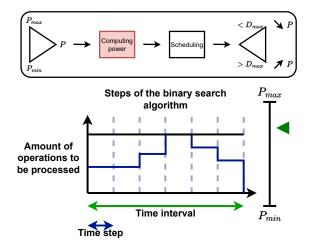




Table of contents

Model

Objectives

Determining the minimum power value

MILP, heuristics and results (heterogeneous case)

Conclusion & Perspectives





MILP

MILP: Maximize computing power under the constraint of a power value

- Objective : Maximize $\sum_{i=1}^{M} g^{(i)}$
- ► $\forall i \in \mathcal{M}$: $\sum_{j=0}^{S^{(i)}} x_{i,j} = 1$ with $x_{i,j} \in \{0, 1\}$: For each machine, determine a DVFS state
- ∀*i* ∈ M: 0 ≤ g⁽ⁱ⁾ ≤ ∑_{j=0}^{S⁽ⁱ⁾} (x_{i,j} × g⁽ⁱ⁾_{max_j}): For each machine, determine the computing power
- ► $\forall i \in \mathcal{M}$: $P_i = x_{i,0} \times 0 + \sum_{j=1}^{S^{(i)}} (idle_i \times x_{i,j} + g^{(i)} \times power_j^{(i)})$: For each machine, determine the power consumption
- ► $\sum_{i=1}^{M} P_i \le p$: The total power consumption of the machines must not exceed *P*



Simulation data

Machine	No.	No. of	Static	$\max(g_{max_i})$	max(<i>power_i</i>)
name		states	power	(GFlops)	(W/GFlops)
			(W)		
Taurus	150	13	93.0	220.80	0.38
Parasilo	169	12	94.1	614.40	0.12
Graoully	145	14	98.2	614.40	0.15
Gros	195	14	62.9	633.60	0.12
Grimoire	134	14	121.2	614.40	0.13
Chifflet	89	14	198.7	1075.20	0.09
Grele	106	12	163.2	844.80	0.11
Gemini	34	12	740.8	1408.00	0.09
Graphite	91	10	226	256.00	0.26
Orion	128	13	121.2	220.80	0.39

Table: Machine types⁴ and their characteristics⁵

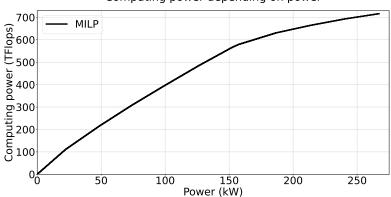
⁴Clusters Grid5000.

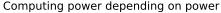
⁵Energy saving in large scale distributed platforms – Energumen.



MILP: results

Average runtime: 2.83 s





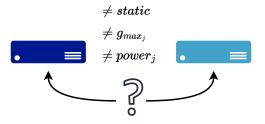


Assessing power needs to run a workload with quality of service constraint on green datacenters | Louis-Claude Canon , Damien Landré , Laurent Philippe , Jean-Marc Pierson , Paul Renaud-Goud | December 13, 2022

RC heuristic

Random Choice (RC):

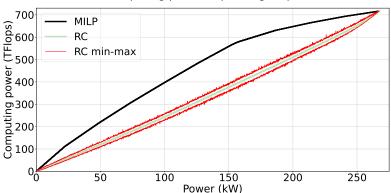
- Randomly choose the type of machine to switch-on
- Allocate the power needed to provide the maximum computing power





RC heuristic: results

Average runtime: 1.15 ms



Computing power depending on power



Assessing power needs to run a workload with quality of service constraint on green datacenters | Louis-Claude Canon , Damien Landré , Laurent Philippe , Jean-Marc Pierson , Paul Renaud-Goud | December 13, 2022

BPP heuristic

Balance Power-Performance (BPP):

- Score computed for each machine and each DVFS state depending on $0 \le \alpha \le 1$
- g⁽ⁱ⁾: Computing power of the machine *i*, max(g⁽ⁱ⁾) max computing power
 computed to normalize: 0 ≤ g⁽ⁱ⁾/max(g⁽ⁱ⁾) ≤ 1
- ► $ratio_{(i,j)}$: Ratio $(P_i/g^{(i)})$. min $(ratio_{i,j})$: Ratio min computed to normalize : $0 \le \frac{\min(ratio_{i,j})}{ratio_{i,j}} \le 1$

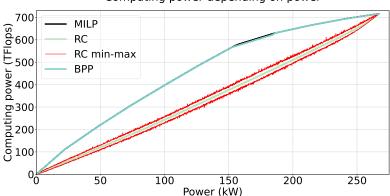
•
$$score_{i,j} = \alpha \times (\frac{g^{(i)}}{\max(g^{(i)})}) + (1 - \alpha) \times (\frac{\min(ratio_{i,j})}{ratio_{i,j}})$$
 with $0 \le score_{i,j} \le 1$

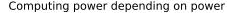
- The highest score determines the type of machine to be switched-on and its DVFS state
- Several alpha values are checked in order to produce different configurations
- Keep the best configuration



BPP heuristic: results

Average runtime: 9.04 ms







Assessing power needs to run a workload with quality of service constraint on green datacenters | Louis-Claude Canon, Damien Landré, Laurent Philippe, Jean-Marc Pierson, Paul Renaud-Goud | December 13, 2022



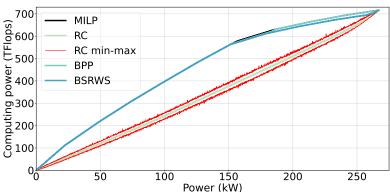
Best State Redistribute Without Static (BSRWS):

- Ratio performance computed (with static power) (P_i/g⁽ⁱ⁾) for each type of machine and each DVFS state
- Machine with the best ratio performance is switched-on
- Remaining power is redistributed to the machines switched-on



BSRWS heuristic: results

Average runtime: 0.98 ms



Computing power depending on power

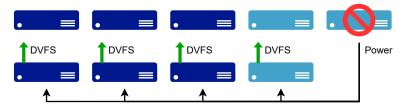


Assessing power needs to run a workload with quality of service constraint on green datacenters | Louis-Claude Canon, Damien Landré, Laurent Philippe, Jean-Marc Pierson, Paul Renaud-Goud | December 13, 2022

BSRWSAR heuristic

Best State Redistribute Without Static And Removing (BSRWSAR):

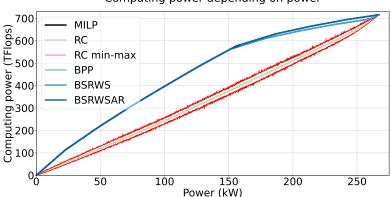
- BSRWS + Re-running the heuristic with one less machine available, then 2 less, then 3 less, etc...
- Keep the best configuration

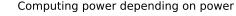




BSRWSAR heuristic: results

Average runtime: 0.25 s



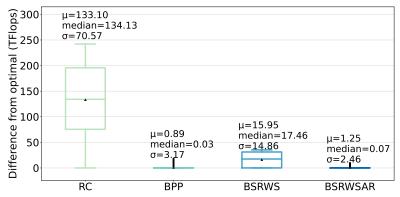




Assessing power needs to run a workload with quality of service constraint on green datacenters | Louis-Claude Canon , Damien Landré , Laurent Philippe , Jean-Marc Pierson , Paul Renaud-Goud | December 13, 2022

Heuristics: results

max. deviation: RC 52.43% BPP 3.15% BSRWS 3.15% BSRWSAR 2.04% avg. deviation: RC 31.84% BPP 0.12% BSRWS 0.65% BSRWSAR 0.03%

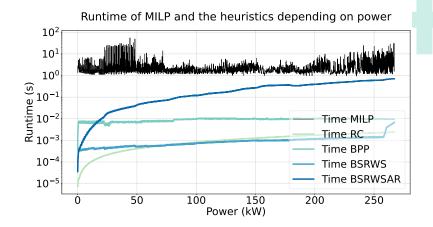


Difference from optimal for each heuristics



Assessing power needs to run a workload with quality of service constraint on green datacenters | Louis-Claude Canon , Damien Landré , Laurent Philippe , Jean-Marc Pierson , Paul Renaud-Goud | December 13, 2022

Runtimes





Assessing power needs to run a workload with quality of service constraint on green datacenters | Louis-Claude Canon, Damien Landré, Laurent Philippe, Jean-Marc Pierson, Paul Renaud-Goud | December 13, 2022

Table of contents

Model

Objectives

Determining the minimum power value

MILP, heuristics and results (heterogeneous case)

Conclusion & Perspectives



Conclusion & Perspectives

Conclusion

- Binary search algorithm
- MILP and 3 non-trivial heuristics that computes the maximum processing power in the heterogeneous case.
- Heuristics: average deviation from optimal solution of 0.12% (BPP), 0.65% (BSRWS) and 0.03% (BSRWSAR).
- BPP (Balance Power-Performance) heuristic seems the most suitable to solve this problem in a reasonable time.

Perspectives

Consider the switch-on and switch-off times of the machines and their respective power consumption in the schedule.



Thank you for your attention



Assessing power needs to run a workload with quality of service constraint on green datacenters | Louis-Claude Canon , Damien Landré , Laurent Philippe , Jean-Marc Pierson , Paul Renaud-Goud | December 13, 2022

- Arjona Aroca, Jordi et al. "A measurement-based analysis of the energy consumption of data center servers". In: *Proceedings of the 5th international conference on Future energy systems*. 2014, pp. 63–74.
- Clusters Grid5000. https://www.grid5000.fr/. [Online; accessed 21-October-2022]. 2022.
- **Energy saving in large scale distributed platforms Energumen.** https://anr.fr/Project-ANR-18-CE25-0008. [Online; accessed 20-November-2022]. 2018.
- Reiss, Charles et al. "Heterogeneity and dynamicity of clouds at scale: Google trace analysis". In: *Proceedings of the third ACM symposium on cloud computing*. 2012, pp. 1–13.
- Wang, Wei, Baochun Li, and Ben Liang. "Dominant resource fairness in cloud computing systems with heterogeneous servers". In: IEEE INFOCOM 2014-IEEE Conference on Computer Communications. IEEE. 2014, pp. 583–591.

